

## MONTHLY MEMBERSHIP PROGRESS REPORT

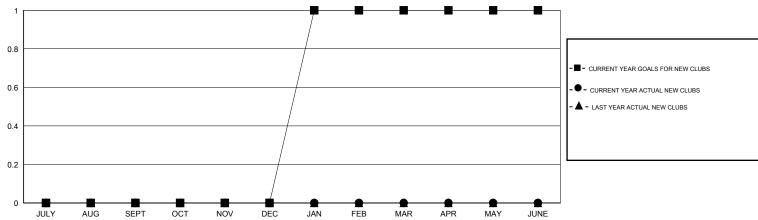
District 10

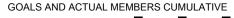
Results as of: 11/30/2015

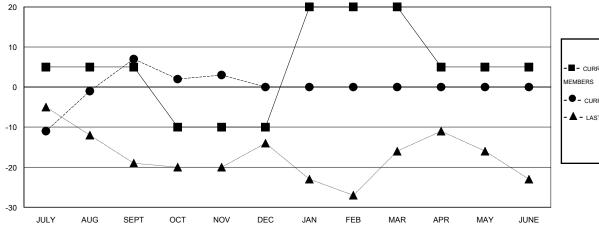
## GMT: THOMAS MATNEY LOCATION MICHIGAN GMT CA 1

Clubs					Members				
RESULTS FOR 2015-2016					RESULTS FOR 2015-2016				
QUARTER	NEW CLUB GOAL	NEW CLUBS	DROPPED CLUBS	NET GAIN/LOSS	QUARTER	NEW MEMBER GOAL	CHARTER AND NEW MEMBERS ADDED	DROPPED MEMBERS	NET GAIN/LOSS
JULY/AUG/SEPT	0	0	0	0	JULY/AUG/SEPT	5	35	28	7
OCT/NOV/DEC	0	0	0	0	OCT/NOV/DEC	-15	26	30	-4
JAN/FEB/MAR	1	0	0	0	JAN/FEB/MAR	30	0	0	0
APR/MAY/JUNE	0	0	0	0	APR/MAY/JUNE	-15	0	0	0

## GOALS AND ACTUAL NEW CLUBS CUMULATIVE







ASSESSMENT DATA

_	CURRENT YEAR GOALS FOR NEW
1EMB	ERS

- CURRENT YEAR ACTUAL MEMBERS

- A - LAST YEAR ACTUAL MEMBERS

DROPPED CLUBS: 0	
DROPPED MEMBERS	
DECEASED	8
CLUB CANCELLED	0
OTHER	50
TOTAL	58

21 CLUBS OF 59 ADDED 1 OR MORE NEW MEMBERS	GENDER DISTRIBU  MALE  FEMALE	TION 1,203 (75.71%) 386 (24.29%)	
CLICK HERE FOR HEALTH	FAMILY UNIT MEMBERS		255

HEAD OF HOUSEHOLD

NON-HEAD OF HOUSEHOLD

125130